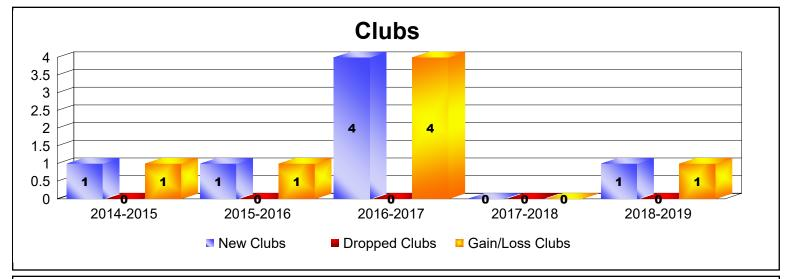
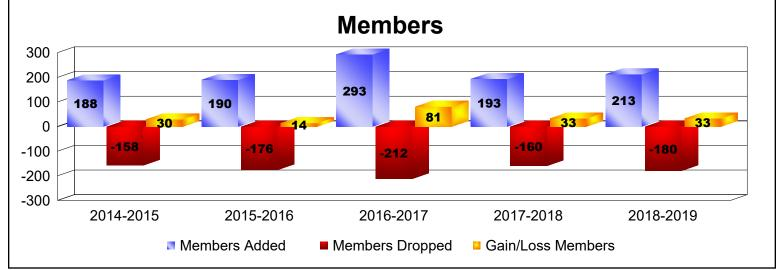
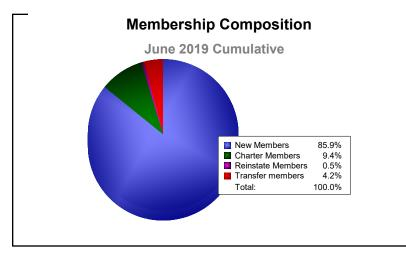
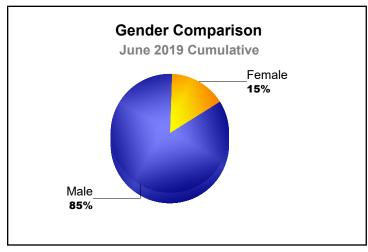
District 111MN As of June 2019 Cumulative

Year	New Clubs	Dropped Clubs	Gain/ Loss Clubs	New Members	Charter Members	Reinstate Members	Transfer Members	Total Member Added	Total Members Dropped	Gain/ Loss Members
2014-2015	1	0	1	146	27	0	15	188	-158	30
2015-2016	1	0	1	161	23	1	5	190	-176	14
2016-2017	4	0	4	194	86	2	11	293	-212	81
2017-2018	0	0	0	179	2	1	11	193	-160	33
2018-2019	1	0	1	183	20	1	9	213	-180	33
Average	1	0	1	173	32	1	10	215	-177	38









MBR0065 Page 1 of 1 10/23/2019 1:29:17PM